


Mitsubishi Electric Industrial Lockstitch Sewing Machines





HEAD OFFICE: TOKYO BLDG., 2-7-3, MARUNOUCHI, CHIYODA-KU, TOKYO 100-8310, JAPAN http://www.mtco-web.co.jp/misin/



Changes for the Better



# Various models with diverse functions and easy operation to increase productivity

# Apparel

## Menswear/Womenswear

LT2-2220-B0B LT2-2230-B1T LT2-2250-B1T LX2-630-M1 LX5-871-M0


Pants LT2-2220-B0B LT2-2230-B1T LT2-2250-B1T

### Shirts

LT2-2230-B1T LT2-2250-B1T

## Jeans

LT2-2220-B0B LT2-2230-B1T LT2-2250-B1T



# **Bags and Shoes**

### Bags

LT2-2220-B0B LY2-3310-B1T LY2-3319-B1T LY2-3750-B1T LY2-3300-B0B LY3-6840-B0T LU2-4410-B1T-CS LU2-4400-B0B

LU2-4430-B1T LU2-4652-B1T LU2-4710-B1T LU2-4730-B1T LU5-5720-B0T DY-253-00

1

## Sports shoes

LS2-3300-B0B LS2-3310-B1T





# **Automobiles**

## Car seats

LY2-3310-B1T	LU2-4652-B1T
LY2-3750-B1T	LU5-5720-B0T
LY2-3319-B1T	LU2-4400-B0B
LU2-4410-B1T-CS	LU2-4420-B0B
LU2-4430-B1T	LU2-4710-B1T
Airbags	LU2-4730-B1T
LY2-3750-B1T LU2-4410-B1T-CS	LU2-4652-B1T

# **Industrial Materials**

## Container bags

LY2-3300-B0B
LY2-3310-B1T
LY2-3750-B1T
LU2-4410-B1T-CS
LU2-4400-B0B
LU2-4420-B0B

LU2-4430-B1T LU2-4652-B1T LU2-4710-B1T LU2-4730-B1T LU5-5720-B0T DY-253-00

# **Furniture**

### Sofas

LT2-2220-B0B	
LY2-3300-B0B	
LY2-3310-B1T	
LY2-3750-B1T	
LU2-4410-B1T-0	CS

LU2-4400-B0B LU2-4420-B0B LU2-4430-B1T LU2-4652-B1T LU5-5720-B0T

### Models List







# **Lockstitch Needle Feed**

# Leader in diversified sewing work using easy to operate functions. Twin-needle lockstitch feed sewing machines made possible using cutting-edge technologies from Mitsubishi Electric.

Introducing a new, easy-to-use twin-needle lockstitch feed corner stitching machine capable of responding to diverse sewing needs.

A new bobbin thread holding mechanism, presser mechanism upgrade, and a left-right independent adjustable thread trimming spring have been incorporated while retaining the same beautiful, stable stitching of previous models.

Sewing machine appearance has been updated with the introduction of a soft olive-white body color.

The new LIMISERVO X-G Series offers improved sewing operation ease and stitching performance.

### Ceramic thread route with outstanding durability



Low-wear ceramic materials are used for the thread route in the thread tension regulator, resulting in a dramatic improvement in durability

#### Built-in detector for highly accurate positioning



Needle stop UP and DOWN positions can be adjusted separately with a single touch. The normal state can be confirmed easily via indicator lamps.

#### Stitch length adjustment dial with lock

Accurately prevent problems such as changing stitch length during sewing.

### Variable stitch lever

Lever can be mounted on the side of the control panel

•Easily separate from the panel.

•Easily mount the pedal for a standing sewing machine.

interface

User-friendly functions

Stable thread trimming from thin to thick threads



A moving knife and fixed knife that move linearly in parallel with the feed gear are used to cut thin to thick threads (#8) with a clean cut.

#### Easy-maintenance automatic lubrication system



The automatic lubrication system eliminates the need for manual oiling. A pump feeds oil in the oil tank to the required sections, further improving sewing machine durability

#### **Operation box (option)**

Choose from a variety of stitching patterns

3

#### Reliable, popular all-digital servo

•Step sequences can be created and edited with dedicated step sequence software. (XCG\_STEP)

True maintenance-free operation realized with no wear sections. Complete energy-saving, low-noise and noise-reducing design.



Wiper mechanism performance has been increased by approximately 60% (in-house comparison). Stable

### realized. Automatic presser foot lifter

wiping of thick threads has been



Magnetic type Pneumatic type XC-FM-2 LE-FA

#### Powerful, high-performance Limiservo X-G Series

#### •Simple sequence function built-in.

Inserting and removing fabrics made easy with reverse-run needle lifting function. •Needle dropping position can be accurately determined by stopping just before fabric function.





		Lockst
Model	LT2-2220-B0B	u
Stitch type		Twin
Application		Mediu
Maximum speed		
Maximum stitch ength		
Presser rise amount (manual)		
Presser rise amount (knee)		
Needle		
Hook		Horizontal
Needle bar stroke	35.0	)mm
Thread trimmer	-	
Touch back	-	
Wiper	-	
Lubrication method		Auto
Needle width (standard)		
Needle width (special)		3.2/4.
Feed dog	1.7×ø2.5 (thick fabric)	
Bed shape		
Underarm space ength		
Bed dimensions		
Weight	36kg	
lotes 1. The weight applies	ort the 1.15xø1.6 option for thin fabrics. only to the sewing machine.	
2. Operation caution I	abels are attached to the sewing machine body.	4

Thread tension can be adjusted for the left and right threads. Adjustments are easy to make, and stepped stitching such as stitching collars turns out beautifully.

### Bobbin thread-holding mechanism with adjustable thread-holding pressure



Bobbin thread-holding mechanism for trimming the thread has an adjustable bobbin thread-holding pressure that can be adjusted according to the thread being used. (LT2-2230/LT2-2250)



## **Product Specifications**

# **Lockstitch Vertical Feed**

# **Operation improved with popular vertical feed** mechanism and new servomotor! High-long arm contributes advanced stitching work diversity.

Stable thread trimming

performance from thin

Popular rotating left knife and

fixed right knife can sharply cut

thin to thick (#6) threads.

**Presser foot lifter lever** 

with forward-facing arm

Presser foot lifter lever is on the front

of the arm to improve operation

(LY2-3750/LY3-6840)

(LY2-3750/LY2-3310)

to thick threads

Mitsubishi Electric's popular vertical feed mechanism accurately catches hard-to-feed materials and slippery fabrics, enabling reliable stitching.

The new LIMISERVO X-G Series further improves sewing machine operation and stitching performance.



### Vertical feed mechanism for accurate feeding



The vertical feed sandwiches and accurately feeds hard-to-feed materials

#### Built-in detector for highly accurate positioning



Needle stop UP and DOWN

positions can be adjusted separately with a single touch. The normal state can be confirmed easily via indicator lamps.

(LY2-3750/LY2-3310/LY3-6840)

### T-shaped table legs for standing/sitting operation

Control panel has many functions for standing operation. (thread trimming type)

#### Powerful, high-performance Limiservo X-G Series

#### Simple sequence function built-in.

•nserting and removing fabrics made easy with reverse-run needle lifting function

ease.

**User-friendly** functions

Personal computer •Setting data can be managed using setup software such as batch import, export and saving settings. (XCG\_SET) •Step sequences can be created and edited with dedicated step sequence software. (XCG\_STEP) interface

 $\mathbf{5}$ 

Simple front/back stitch pitch adjustment Stitch adjustment dial with lock



Easily adjust the stitch with the adjustment pin on the front of the arm. (LY2-3750/LY3-6840)

#### **Touch back switch**



Quick return with a light touch. Needle lifting and correction stitching are also possible. (LY2-3750/LY2-3310/LY3-6840)

#### Variable stitch lever

Lever can be mounted on the side of the control panel. •Easily separate from the panel •Easily mount the pedal for a standing sewing machine.

#### Reliable, popular all-digital servo

•True maintenance-free operation realized with no wear sections. \* Complete energy-saving, low-noise and noise-reducing design.

(LY2-3750/LY3-6840)



20 -



			Lockstitch		
Model	LY2-3750-B1T	LY2-3300-B0B	LY2-3310-B1T		
Stitch type		Single-needle lockstitch			
Application		Thick fabrics			
Maximum speed		2,000rpm			
Maximum stitch length		8mm			
Presser rise amount (manual)		6mm			
Presser rise amount (knee)	16mm	13mm			
Needle		DP×17 #22 (DB×1 #22)			
Hook			Vertical full-rotation double-hook		
Needle bar stroke	38mm	35mm	38mm		
Thread trimmer	0	-	0		
Touch back	0	_	0		
Lubrication method	Automatic lubrication		Lubrication method		
Vertical foot alternating rate	2 - 5mm (dial)	2 - 5mm (long groove adjustment)			
Bed shape	Flat bed		Flat bed		
Underarm space length	335mm	275mm	275mm		
Bed dimensions	517×178mm	475×178mm	475×178mm		
Weight	34kg	29kg	32kg		
Notes 1. The weight applies of 2 Operation caution labor	only to the sewing machine.				

2. Operation caution labels are attached to the sewing machine body

Easy-maintenance

automatic lubrication


required sections, improving sewing

system

Automatic lubrication eliminates the need for manual oiling. A pump feeds oil in the oil tank to the

machine durability.

system






Single-needle lockstitch: Vertical feed

### LY2-3310-B1T



# **Lockstitch General Feed**

## **Product Specifications**



Legend DD DD Direct drive 🖒 Thread trimmer III Twin-needle 🖬 Hook 🗖 Underarm space

LY2-3319-B1T	LY3-6840-B0T	DY-253-00
	Single-needle lockstitch	
Heavy	Thick fabrics	Thick to extra-thick materials
2,000rpm	2,000rpm	1,200rpm
8mm	7mm	12.7mm
6mm	6mm	12.7mm
13mm	15	nm
DP×17 #22 (DB×1 #22)	DP×17 #22 (DB×1 #22)	DD×1 #25
		Vertical full-rotation, large hook #3
38mm	38mm	50.8mm
0	_	_
0	0	_
	Automatic lubrication	Drip lubrication
	2 - 5mm (dial)	6.4mm
	Cylinder bed (cylinder diameter: 47mm)	Flat bed
332mm	335mm	256mm
517×178mm	-	520×250mm
34kg	39kg	49kg

# General-feed sewing machines are ideal for stitching various thick materials such as that used for car seats, bags and sofas. This high-function model incorporates a long arm while retaining presser foot interchangeability.

A short thread trimmer has been newly added to the car seat (CS) specifications of the general-feed machine, which is popular for stitching thick materials.

Stable stitching tension, adjustable down position using the built-in detector and improved maintenance features are powerful functions that simplify operation. Sewing machine operation and stitching performance are further improved with the new LIMISERVO X-G Series.

Car seat (CS) specifications lineup available

Stable thread trimming from thin to thick threads




CS specifications have been added to the car seat stitching lineup. The balance stroke and feed motion have been changed and seat stitching guality has been further improved.

A moving knife and fixed knife that move linearly in parallel with the feed gear are used to cut thin to thick threads (#8) with a clean cut

#### Short thread trimmer (LU-ST-KIT)

Only a short piece of thread is left after trimming, so there's no need to pick off threads.

### Stitching sample




Option for LU2-4410 Series: standard for LU2-4652 Series

**User-friendly** functions

Personal computer interface •Setting data can be managed using setup software such as batch import, export and saving settings. (XCG\_SET) •Step sequences can be created and edited with dedicated step sequence software. (XCG\_STEP)



#### **Reverse-run needle lifting** function (using LIMISERVO X)



After the thread is trimmed, the sewing machine's reverse run function prevents the needle from protruding from the presser foot and allows the presser foot to rise 16mm.

Thick materials can be inserted and removed easily

#### **Double-hook and maximum** stitching speed achieve 3,000 stitches/min



With the improved needle bar vibration mechanism, balance mechanism and upper vertical feed mechanism, machine can do up to 3.000 stitches/min even when using a double-hook. (Only LU2-4652)

### Touch back switch with release function


Touch back function can be released just simply turning the button (LU2-4410/LU2-4430).

#### Stitch adjustment dial with lock

Accurately prevent problems like changing stitch length during sewing.

#### Automatic presser foot lifter

Fasy to setup \*Option for LU2-4400 Series; built-in for LU2-4652 Series.



			Lockstitch General Feed					
Model	LU5-5720-B0T	LU2-4652-B1T	LU2-4400-B0B	LU2-4410-B1T-CS		LU2-4420-B0B	LU2-4430-B1T	
Stitch type	Twin-needle lockstitch	Single-needle lockstitch			Twin-needle lockstitch		Γ	
Application		Thick fabrics		Car seat		Thick fabrics		
Maximum speed	2,000rpm	3,000rpm			2,000rpm	ו		
Maximum stitch length	9mm	8mm		9mm				
Presser rise amount (manual)	9mi	n			8mm			
Presser rise amount (knee)				16mm				
Needle	DP×17 #21	DP×17 #21	DP×17 #23	DP×17 #21		DP×17 #23		
Hook			Ho	prizontal full-rotation doubl-hool	<	1		
Needle bar stroke	37mm	35mm	36mm	35mm		36	mm	Г
Thread trimmer	-	0	-	0		_	0	
Touch back	0	0	_	0		_	0	
Lubrication method	Semi-automatic lubrication	Automatic lubrication						
Needle width (standard)	7.9mm		-			6.4mm		
Needle width (special)	9.5mm		_			3.2/4.0/4.8/8.0/9.5/12.7/16.0/19.0/25.4mm		
Top-feed foot alternating rate	1 to 7mm	2 - 6mm (dial)	2 - 6mm					
Bed shape	Post bed (post height: 178mm)		Flat bed					
Underarm space length	297.5mm	310mm	250.5mm					
Bed dimensions	567 × 177mm	517×178mm	517×178mm					
Weight	65kg	43kg	33kg	36kg		34kg	37kg	

Operation caution labels are attached to the sewing machine body.

9

# **Product Specifications**

	Deckle weedle
LU2-4710-B1T	Double-needle LU2-4730-B1T
et drive	needle 📓 Hook 🗖 Underarm space
LU2-4710-B1T	LU2-4730-B1T
Single-needle	Double-needle
	Double-fieedle
	material
Heavy 3,000rpm	material
Heavy 3,000rpm 0 - 5	2,500rpm
Heavy 3,000rpm 0 - 9 9n 16i	material 2,500rpm 9mm nm mm
Heavy 1 3,000rpm 0 - 9 9n 16i DP×1	material 2,500rpm 2,5
Heavy 3,000rpm 0 - 9 9n 16i DP×1 Horizontal full	material 2,500rpm 9mm nm nm 7 #23 -rotating Large
Heavy 3,000rpm 0 - 9 9n 160 DP×1 Horizontal full- 360	material 2,500rpm  mm  mm  7 #23  rotating Large mm
Heavy 3,000rpm 0 - 9 9m 16i DP×1 Horizontal full- 36i (	material 2,500rpm  mm  mm  7 #23  -rotating Large  mm
Heavy 3,000rpm 0 - 9 9m 16i DP×1 Horizontal full- 36i (	material 2,500rpm  mm  mm  7 #23  rotating Large mm
Heavy 1 3,000rpm 0 - 9 9n 16n DP×1 Horizontal full 36n (	material  2,500rpm  mm  mm  7 #23  rrotating Large  mm
Heavy 1 3,000rpm 0 - 5 9m 16i DP×1 Horizontal full 36i ( ( 32/6	material  2,500rpm  mm  mm  7 #23  rotating Large  mm
Heavy 3,000rpm 0 - 9 9n 16n DP×1 Horizontal full 36n ( 32/6 12.7/19.0	material  2,500rpm  mm  mm  7 #23  rotating Large  mm  .4mm  .2 .4mm .2 .2 .4mm .2 .2 .4mm
Heavy 3,000rpm 0 - 9 9n 16n DP×1 Horizontal full 36n ( 32/6 12.7/19.0	material  2,500rpm  mm  mm  7 #23  rotating Large  mm
Heavy 3,000rpm 0 - 9 9n 16n DP×1 Horizontal full 36n ( 32/6 12.7/19.0	material  2,500rpm  mm  mm  7 #23  rotating Large  mm  .4mm  .2 .4mm .2 .2 .4mm .2 .2 .4mm
Heavy 3,000rpm 0 - 9 9n 16n DP×1 Horizontal full 36n ( 32/6 12.7/19.0	material  2,500rpm  mm  mm  7 #23  rotating Large  mm  .4mm  .2 .4mm .2 .2 .4mm .2 .2 .4mm
Heavy 1 3,000rpm 0 - 9 9n 16n DP×1 Horizontal full 36n (0 (0 (0) 3.2/6 12.7/19.0 2 - 6m	material  2,500rpm  mm  mm  7 #23  rotating Large  mm  .4mm  .2 .4mm .2 .2 .4mm .2 .2 .4mm

# **Basting**

# Stable basting quality and improved operation ease.

One-stitch stitching, continuous stitching continuous variable stitching, etc. Complete basting work quickly and efficiently.



# LX2-630-M1 Features

Stable basting quality and improved operation ease!

#### Horizontal thread trimming mechanism for basting

A horizontal thread trimming mechanism for basting is mounted, enabling thread tension adjustment and work efficiency to be increased.

Horizontal hook and needle plate with needle guide Horizontal hook and needle plate

### with needle guide prevent stitches from being skipped when using thin threads

### Easy basting of thick materials

The presser foot can be lifted 15.5mm (after trimming), making it easy to baste thick materials.

The vertical moment impact of the

## **Highly efficient work**

Highly efficient work is possible with continuous variable stitching, single-needle stitching and more.

# LX5-871-M0 Features

Freely switch between one-stitch stitching and continuous stitching simply by operating the pedal. Quickly and efficiently complete basting work.

#### Start/Stop sewing machine using pedal method

Easily perform one-stitch stitching and continuous stitching using the pedal.

#### Stitch from thin to thick materials

This model supports a wide range of materials.

#### fully utilizes the features of the presser bar is absorbed by the LIMISERVO X G motor. cushioning rubber. Post bed Set position stop [LX5-871-MO] mechanism The LIMISERVO X G motor Sewing machine is ideal for processes such as attaching round (basting function) accurately stops collars, shoulders and sleeves. the needle bar at the set position. **Common features Operation box (option)** Powerful, high-performance Limiservo X-G Series

Simple sequence function built-in.

before fabric function

function

Quiet operation guarantee

The electronic control method

Choose from a variety of stitching patterns.

#### Reliable, popular all-digital servo

- •True maintenance-free operation realized with no wear sections.
- Complete energy-saving, low-noise and noise-reducing design.

**User-friendly** functions

interface

Personal computer •Setting data can be managed using setup software such as batch import, export and saving settings. (XCG\_SET) •Step sequences can be created and edited with dedicated step sequence software. (XCG\_STEP)

#### Cushioning rubber mounted Spacious 16mm presser on presser bar and needle bar foot lift range

Even thick articles such as stitched easily

# shoulder pads can be moved and

Variable stitch lever Lever can be mounted on the side Inserting and removing fabrics made easy with reverse-run needle lifting of the control panel.

•Easily separate from the panel. •Easily mount the pedal for a standing sewing machine.

Single-needle lockstitch: Basting

LX2-630-M1



Model	LX2-630-M1	
Stitch type		Si
Application		Thin to
Maximum speed	800rpm	
Presser rise amount (manual)	15.5mm	
Needle	MT×190 #14	
Hook		Hor
Needle bar stroke	39mm	
Bobbin winder	0	
Thread trimmer	0	
Bed shape	Flat bed	
Underarm space length	259.5mm	
Bed dimensions		
Weight	29kg	
lates 4. The success and see the sector of	ha anniae machina	

Notes 1. The weight applies only to the sewing machine 2. Operation caution labels are attached to the sewing machine body

Needle dropping position can be accurately determined by stopping just





